


HUTBION BUTBION BURNER



CONTENTS

- Messages
 - Municipal Mayor
 - Municipal Vice Mayor
- > Acknowledgement
- > Approval/Adoption
 - o Sangguniang Bayan (SB) Resolution No. 078-2021
 - Municipal Development Council (MDC) Resolution No. 05-2021
- Municipal Dashboard
- ➤ Nutrition Action Plan (NAP)



ACKNOWLEDGEMENT

Deepest appreciation is hereby conveyed to the various stakeholders and institutions in our municipality such as the National Government Agencies, Barangay Government Units, Private Sector, Civil Society/Non-Government Organizations, and the Legislative Department and the Executive Department of the Municipal Government of Pinamalayan for the unqualified support and participation in the preparation of the Nutrition Action Plan (NAP) as completed and packaged by the:

MUNICIPAL PLANNING AND DEVELOPMENT OFFICE

GENERAL PUBLIC SERVICES

FREDELINO A. TORIANO, JR.

EnP ORLEX H. MARAYAN

RELANIE M. GALLARDO

SOCIAL SERVICES

JAN-NEIL H. EVANGELISTA

ROMEL T. MARAYAN

MARK SHERMAN N. TAMAYO

ECONOMIC SERVICES

EnP VIRGILIO M. KING

JOHN ERIC G. MONDOÑEDO

JAYSON MAUPAY

OTHER SERVICES

PATRICIO L. DEL VALLE

REYNALDO P. LAZO

GIZELLE F. MARMOL

Planning Officer II Sector Coordinator Development Management Officer II Assistant Sector Coordinator Programmer/Technician II Administrative and Technical Support Staff

Information System Analyst II/CeC Manager Sector Coordinator Project Evaluation Assistant Assistant Sector Coordinator Programmer/Technician II Administrative and Technical Support Staff

Project Development Officer III Sector Coordinator Planning Assistant Assistant Sector Coordinator Programmer/Technician II Administrative and Technical Support Staff

Development Management Officer IV Supervising Coordinator/Sector Coordinator Community Affairs Assistant/Bookbinder III Assistant Sector Coordinator Programmer/Technician II Administrative and Technical Support Staff

ADMINISTRATIVE SERVICES RUTH D. MALING

MARIANNE D. LASAC JOHN REMUS J. JUMPAY KEANU M. ORACION

EDEN M. HERNANDEZ

Project Development Officer I/Administrative Officer II Logistic-In-Charge Administrative Aide IV Information System Analyst Assistant Information System Analyst Assistant Administrative and Technical Support Staff Administrative Aide

We are truly grateful as we recognize and commend the involvement of all concerned focal functionaries and Elective Officials by way of sharing their time, efforts and knowledge. Likewise, we are very thankful to the Municipal Development Council (MDC) Officials and Members, especially to the Chairpersons and Members of the Functional/Sectoral Working Committees for exerting tireless and selfless efforts that made possible the successful completion of the formulation process.

Above all, let us praise and thank the Almighty for His guidance as we are all His stewards in bringing about excellence in local governance.

THANK YOU AND GOD BLESS!!!

ROSENIO A. TORIANO, Env Municipal Planning and Development Coordinator



The Municipal Planning and Development Office Telefax: (043) 284 – 4389

Email Address: mpdo.pin@gmail.com / mpdo@pinamalayan.gov.ph
Our Website: www.pinamalayan .gov.ph



Office of the MUNICIPAL MAYOR

The Municipal Government of Pinamalayan (MGOP) continues to the current and eminent needs of our people. Our great desire to uplift vulnerable communities are the main considerations in all of our

These manuscripts are by-product of a meticulous multi-sectoral Government Organizations (NGO's), Civil Society Organizations of Pinamalayan (MGOP) and Local Leaders.

Our heartfelt commendation and appreciation goes to the selfless man programs possible and reliable.



develop programs and strategies for our beloved Pinamalayan based on the lives of Pinamaleños and to bring positive impact to the most endeavors.

planning with the consensus of different key individuals from Non-(CSO's), National Government Agencies (NGA), Municipal Government

and women of this Municipality who made these thematic plans and

Tuloy ang Serbisyo, Tuloy ang Asenso! Sama-sama po nating isigaw ang nagkaka-isang pangarap at aspirasyon ng bawat Pinamaleño "PILIPINAS PINAMALAYAN NAMAN".

HON. ARISTEO APASAN BALDOS, JR. Municipal Mayor



Office of the MUNICIPAL VICE MAYOR

Despite of this COVID-19 pandemic still, we should be persistent will assist us in undertaking necessary actions or technical solutions in achieving this municipality's development goals and objectives.

Hence, the foregoing thematic plan includes different issues and government unit determined to address to in the year 2022 to suffice ours.



and courageous to serve the public by formulating a strategic plan that on any situation that may occur which likewise serves as the road map

concerns, technical findings and its implications that this local the needs and meets the demands of a fast-growing community like

This was formulated through inquiries, careful studies, and dialogue with different stakeholders and concerned citizens, workshops, discussions, researches and other activities. All of these were conducted to ensure that all necessary programs/projects/activities to be implemented will be relevant and beneficial to all concerns. We should work and act as one towards the realization and effectiveness of this plan.

Remember: "Our unity is our strength and diversity is our power." - Kamala Harris





REPUBLIC OF THE PHILIPPINES PROVINCE OF ORIENTAL MINDORO

MUNICIPALITY OF PINAMALAYAN

OFFICE OF THE SANGGUNIANG BAYAN

Telephone No: (043) 284-3147 Email Address: <u>vicemayorsoffice@pinamalayan.gov.ph</u>
Office of Vice Mayor/Sangguniang Bayan 2nd Floor Municipal Building, Madrid Blvd., Pinamalayan, Oriental Mindoro

RESOLUTION NO. 078-2021

RESOLUTION APPROVING THE DIFFERENT THEMATIC PLANS AND PROGRAMS (TPP) 2022 OF THE MUNICIPALITY OF PINAMALAYAN, ORIENTAL MINDORO.

WHEREAS, the different Thematic Plans and Programs (TPP) 2022 of the Municipality of Pinamalayan has been adopted by the Municipal Development Council (MDC) through MDC Resolution No. 05-2021;

WHEREAS, subject TPP 2022 consists of the following has been indorsed to the Sangguniang Bayan for appropriate action as provided in Section 114 of the Local Government Code of 1991 (RA 7160), namely:

1. GENERAL PUBLIC SERVICES SECTOR

- Municipal Peace and Order and Public Safety Plan
- Municipal Anti-Drug Abuse Action Plan
- Municipal Indicative Annual Procurement Plan
- Municipal Revenue Generation and Mobilization Plan
- Municipal Human Resource/Capacity Development Plan
- Municipal Public Financial Management Improvement Plan

2. SOCIAL SERVICES SECTOR

- DILG-Endorsed Gender and Development Plan and Budget
- Municipal Nutrition Action Plan
- Municipal Annual Cultural Development Plan
- Municipal Plan for the Protection of Children
- Municipal Senior Citizens and Persons with Disability Plan
- Municipal Acquired Immune Deficiency Plan
- Municipal Housing/Shelter Plan

3. ECONOMIC DEVELOPMENT SECTOR

- Municipal Climate Change Action Plan
- Municipal Poverty Reduction Action Plan
- Municipal Forest & Land Use Plan
- Municipal Solid Waste Management Plan
- Municipal Tourism Development Plan

4. OTHER SERVICES SECTOR

PDRRMO- Reviewed Municipal Disaster Risk Reduction and Management Plan

WHEREAS, as per MDC Resolution No. 05-2021, the different TPP 2022 were crafted through comprehensive planning process that include researches, series of consultations, workshops, focus group discussions and other activities involving multi-sectoral representation as evidenced in the submitted compilation of planning documents;

WHEREAS, the august body firmly believes that the different TPP for 2022 has consistency to the developmental goals of the Municipal Government of Pinamalayan;

NOW THEREFORE:

On motion of Hon. Arnoldo M. Madrid and seconded by all Sangguniang Bayan Members

present -

Departs - Diffe



REPUBLIC OF THE PHILIPPINES PROVINCE OF ORIENTAL MINDORO

MUNICIPALITY OF PINAMALAYAN

OFFICE OF THE SANGGUNIANG BAYAN

Telephone No: (043) 284-3147 Email Address: <u>vicemayorsoffice@pinamalayan.gov.ph</u>
Office of Vice Mayor/Sangguniang Bayan 2nd Floor Municipal Building, Madrid Blvd., Pinamalayan, Oriental Mindoro

Page two (2) of Resolution No. 078-2021:

RESOLVED as it is **HEREBY RESOLVED** to approve the different Thematic Plans and Programs (TPP) 2022 of the Municipality of Pinamalayan, Oriental Mindoro.

UNANIMOUSLY APPROVED this 24th day of May 2021.

HON. ARNOLDO M. MADRID

SB Member

HON. RIO S. MERCENE

SB Member

HON. SEVERINO J. NARITO

SB Member

HON ANUNE A. ZAMORA

SB Ment

HON. ANTONIO VIOTOR R. OLYMPIA

ABC President, SB Member

HON. DUNHILL MARKELO MELMO V

HON. JOSEPH T. ROD

SB Member

HON. NAME LEON M. MANGARING

SB Member

HON. LEONARDO L. PEDRAZA

SB Member

HON. SOVEN S. VELASCO

SKMF President, SB Member

Attested:

Secretary to the Sanggunian

Certified Correct:

HON. RODE FO M. MAGSINO

Municipal Vice Mayor, Presiding Officer

Approved:

HON. ARISTEO A. BALDOS, JR.

Municipal Mayor

JUN 0 7 2021



OFFICE OF THE MUNICIPAL MAYOR

Madrid Blvd., Zone Ill, Pinamalayan, Oriental Mindoro Email: mayorsoffice@pinamalayan.gov.ph Telephone No. 043-284-3146

MUNICIPAL DEVELOPMENT COUNCIL RESOLUTION NO. 05-2021

A RESOLUTION ADOPTING THE DIFFERENT THEMATIC PLANS AND PROGRAMS (TPP) 2022 OF THE MUNICIPALITY OF PINAMALAYAN AND FAVORABLY INDORSING THE SAME TO THE SANGGUNIANG BAYAN FOR APPROVAL.

WHEREAS, thematic planning is a prescriptive planning tool that seeks the most effective and efficient technical solution to a generic development problem;

WHEREAS, the strategic value of thematic plans is that they provide guidance on the application of techniques and in drawing on best practices and experiences which have evolved into a benchmark standard;

WHEREAS, thematic plans provide a cost-benefit analysis of the technology against conventional techniques, define the role and responsibilities of the agency in relation to other stakeholders, identifying resource requirements and seek to outline a course of action, thereby defining a framework providing a problem-based analysis of techniques that helps ensure the relevance, sustainability and impact of technical cooperation;

WHEREAS, in order to validate priority areas for cooperation and strengthening publicprivate partnership, different thematic plans and programs were formulated through researches, series of consultations, workshops, focus group discussions and other activities involving multisectoral representation;

WHEREAS, the thematic plans and programs herein referred to include the following:

1. GENERAL PUBLIC SERVICES SECTOR

- Municipal Peace and Order and Public Safety Plan
- Municipal Anti-Drug Abuse Action Plan
- Municipal Indicative Annual Procurement Plan
- Municipal Revenue Generation and Mobilization Plan
- Municipal Human Resource/Capacity Development Plan
- Municipal Public Financial Management Improvement Plan



OFFICE OF THE MUNICIPAL MAYOR

Madrid Blvd., Zone III, Pinamalayan, Oriental Mindoro Email: mayorsoffice@pinamalayan.gov.ph Telephone No. 043-284-3146

2. SOCIAL SERVICES SECTOR

- DILG-Endorsed Municipal Gender and Development Plan and Budget
- Municipal Nutrition Action Plan
- Municipal Annual Cultural Development Plan
- > Municipal Plan for the Protection of Children
- Municipal Senior Citizens and Persons with Disability Plan
- Municipal Acquired Immune Deficiency Syndrome Plan
- Municipal Housing/Shelter Plan

3. ECONOMIC DEVELOPMENT SECTOR

- > Municipal Climate-Change Action Plan
- Municipal Poverty Reduction Action Plan
- Municipal Forest Land Use Plan
- Municipal Solid Waste Management Plan
- > Municipal Tourism Development Plan

4. OTHER SERVICES SECTOR

> PDRRMO-Reviewed Municipal Disaster Risk Reduction Management Plan

WHEREAS, the Municipal Development Council in full council meeting has thoroughly reviewed and objectively considered the contents and linkages of the above-named TPPs;

NOW, THEREFORE, on motion of Punong Barangay Dante H. Mazon of Del Razon and duly seconded by Punong Barangay Norven M. Arellano of Cacawan, be it ...

RESOLVED, AS IT IS HEREBY RESOLVED, to adopt the different THEMATIC PLANS and PROGRAMS (TPPs) 2022 of the Municipality of Pinamalayan, and favorably indorsing the same to the Sangguniang Bayan for appropriate action.

RESOLVED FURTHER, that copies of this Resolution be furnished to all concerned for their information and reference.

UNANIMOUSLY ADOPTED this 18th day of May 2021.



OFFICE OF THE MUNICIPAL MAYOR

Madrid Blvd., Zone III, Pinamalayan, Oriental Mindoro Email: mayorsoffice@pinamalayan.gov.ph Telephone No. 043-284-3146

REPRESENTATIVES OF NON-GOVERNMENT ORGANIZATION (NGOS

Lea S. FIEDALAN

Ranzo Farmer's Association Member

MEREDITH C. YAP

CALSEDECO

Member

FELIX M. MAGBOO

Pinarhalayan Bahaghari Farmer's Federation Member

THELMA O. GONZALES

Kaagapay Tungo sa Maunlad na Pamumuhay Association of Barangay Buli Member

ESTELITA M. FIEDALAN

President, Samahan ng Lingap Pamilyang Pinamaleño (SLNPP) Member

LEO P. HUERTAS

Pinamalayan, Quinabigan, Del Razon Malaya TODA Member

QUINTIN S. MARAMOT, JR.

Federation of Rainbow Market Vendor's Association (RMVA) Member

CORAZON F. AGARAP

Samahan ng Kababaihan na may Livelihood Project (SKALPRO) Member

MARIO M. MAMBIL

Association of Senior Citizen of Wawa

Member

EDWIN C. ANDAL

Kapulungan ng Sandigang Magkakarne (KASAMA) Member MELVA H. ONRADE

Samahan ng Kababaihan ng Del Razon Member

47//

BERNIE P. SEÑORIN

Samanang Mandaragat ng Banilad (SAMBA) Member

ANA D. LOZANO

President, Local Council for Women

Member

LORENZA R. LOLONG

Young Progressive Vendors and Vegetable Dealers and Retailers Association of Pinamalayan Market, Inc. (YPVVDRAPMI) Member

ARTURO M. MARTIN Knight of columbus Member

ANTONIO NG

Bahaghari Kapit Bisig Transport Cooperative

Member

CECILIA L. KASILAG

United Women of Marfrancisco Member

RICARDO B. DELA CRUZ

Bahaghari Federation of Tricycle Operators and Driver's Association, Inc.

Member

ROSALIE LARRACAS

Rotary Club of Pinamalayan

Member

JOB LISNAWAN

Indigenous People Representative Member



OFFICE OF THE MUNICIPAL MAYOR

Madrid Blvd., Zone III, Pinamalayan, Oriental Mindoro Email: mayorsoffice@pinamalayan.gov.ph Telephone No. 043-284-3146

THE 37 BARANGAY CAPTAINS OF PINAMALAYAN:

HON. GIDEON R. SARMIENTO

Barangay Captain, Anoling

Member

HON. EDNA L. RANILLO

Barangay Captain, Bangbang Member

HON. ANDRES M. GANIBO

Barangay Captain, Buli Member

MAYRIVIC E. MAYRAMI HON. EUGENIO M. MANTARING

Barangay Captain, Calingag Member

HON. JOEY C. JAMINOLA

Barangay Captain, Guinhawa

Member

HON. RICO M. BONIFACIO

Barangay Captain, Lunambayan

Member

HON. TEOFILO P. SAPUSAO

Barangay Captain, Malaya

Member

HON. ENRICO M. CAUNCERAN

Meli

Barangay Captain Marayos

Member

HON. ANTONIO STMOGOL

Barangay Captain Nabuslot

Member

HON. BENCION M

Barangay Captain, Bacungan

Member

HON. JOELITO J. PERLAS

Barangay Captain, Banilad

Member

HON. NORVEN M. ARELLANO

Barangay Captain, Cacawan

Member

HON. DANTE A. MAZON

Barangay Captain, Del Razon

Member

HON. JOHNY A. LOLONG

Barangay Captain, Inclanay

Member

Black

Genie H. Sena

HON. BIENVINIDO V. HERRERA

Barangay Captain, Maliancog

Member

HON. JUD THIP. DE BELEN

Barangay Captain, Maningcol

Member

Amongsens

HON. ALBERTO M. MAGSINO

Barangay Captain, Marfrancisco

Member

HON. LERMA M. MANRIQUE

Barangay Captain, Pagalagala

Member



OFFICE OF THE MUNICIPAL MAYOR

Madrid Blvd., Zone III, Pinamalayan, Oriental Mindoro Email: mayorsoffice@pinamalayan.gov.ph Telephone No. 043-284-3146

THE 37 BARANGAY CAPTAINS OF PINAMALAYAN:

HON. NOLITO A. D.LA CRUZ

Barangay Captain, Palayan

Member

HON. AMADEO Q. MAGTIBAY

Barangay Captain, Pambisan Munti

Member

SHELLA MANAL. LAMBOLOTO

HON. RAUL M. MICIANO

Barangay Captain, Papandayan

Member

HON. EDGARDO M SAWAY, JR.

Barangay Captain Quinabigan

Member

HON. HIPOLITO D. ONDOY

Barangay Captain, Rosario

Member

HON. EDGAR D. ABARQUEZ

Barangay Captain, Sta. Isabel

Member

HON. EDNA D. LIMBO

Barangay Captain, Sto. Niño

Member

HON. ROY BRYANM. MALAPOTE

Barangay Captain, Zone I

Member

HON. FERNANDO T. RODIL

Barangay Captain, Zone III

Member

HON. LORETO E. FLORES

Barangay Captain, Pambisan Malaki

Member

Mallorianto
MANTES /M. DELANIANTE
HON. ROBERTO A. MICIANO

Barangay Captain, Panggulayan

Member

HON. GILBERT A. SEÑO

Barangay Captain, Pili

Member

HON. ARNEL F. NAMBI

Barangay Captain Ranzo

Member

HON. JEFFREY TO SIBOBO

Barangay Captain, Sabang

Member

HON, RUFINO S. DIMAPILIS

Barangay Captain, Sta. Maria

Member

HON, BENIGNO M. LAMBOLOTO

Barangay Captain, Wawa

Member

HON. MARY FRANCIS DEOCORA M. FABIE

Barangay Captain, Zone II

Member

HON. VICTOR J. LINGON

Barangay Captain, Zone IV

Member

HON. ANTONIO VICTOR R. OLYMPIA

ABC President

Liga ng mga Barangay Barangay Captain, Sta. Rita

Member



OFFICE OF THE MUNICIPAL MAYOR

Madrid Blvd., Zone III, Pinamalayan, Oriental Mindoro Email: <u>mayorsoffice@pinamalayan.gov.ph</u> Telephone No. 043-284-3146

HON. ARNOLDO M. MADRID

SB Member

Chairman, Committee on Appropriation

HON. ALFONSO V. UMALI, JR.

Congressman

2nd District, Oriental Mindoro

Attested by:

PATRICIO L. DEL VALLE

DMO W/Assistant to the MPDC Secretary, MDC Secretariat

Certified Correct:

MGDH

H

Head, MDC Secretariat


Approved:

HON. APASTEO APASAN BALDOS, JR.

Municipal Mayor

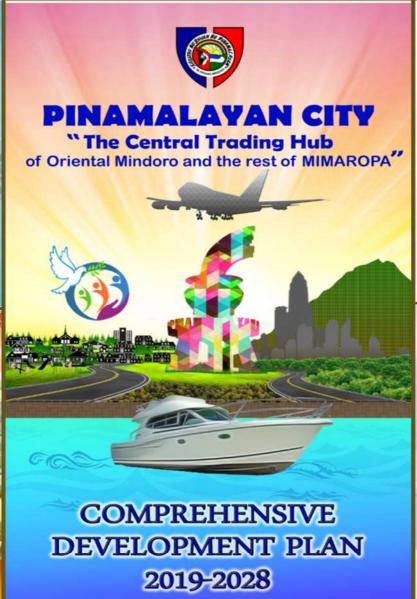
Chairperson, Municipal Development Council


"Paraiso ng Bahaghari"
















GRICULTURE, TOURISM, HISTORY, CULTURE & ARTS AND

EVENUE GENERATION AND LIVELIHOOD PROGRAMS

DUCATIONAL AND TECHNICAL SKILLS DEVELOPMENT

HISTORY



Pinamalayan is one of the oldest towns in the Province of Oriental Mindoro and a major political and economic center in the southern part of the province way back the latter years of Spanish regime.

Pinamalayan was organized as a permanent settlement in the 1800's under the leadership of a Gobernadorcillo. In 1914, the Municipal Council acted on the selection of a new town site through viva-voce voting. It was in 1916 that the seat of the Municipal Government

MAP OF MINDORO ISLAND

was transferred from Lumambayan to its present site, Zone III, which was then part of Panggulayan. Pinamalayan was originally composed of six big barrios namely Panggulayan, Quinabigan, Nabuslot, Lumambayan, Tambong and Balete.

GEOGRAPHICAL AND RESOURCE ENDOWMENT

Pinamalayan having a total land area of 28.226 hectares is located at the center of Oriental Mindoro. It is around 118 km from Puerto Galera, the northernmost town of the province; 68 km from Calapan City, the capital of Oriental Mindoro and its km from the town of Roxas, entrance point southernmost town

major entrance point from Manila; around 56 PINAMALAYAN from the Philippines southern provinces and 120 km from Bulalação, Oriental Mindoro The town of Pinamalavan is bounded in the north by the towns of Socorro and Pola; in the west by the Province of Occidental Mindoro: in the south by the Town of Gloria and in the east by Tablas Strait. National and provincial road networks con-

nect Pinamalayan with other local government units. Tablas Strait separates Pinamalayan from the island-province of Marindugue and the island-towns of Concepcion and Bantuin, Romblon but all are accessible by passenger boats plying the routes daily.

Local Topography is generally plain except in areas edging the boundary with the town of Pola which are hilly and mountainous. Westward from Maningcol-Rosario-Malaya area to the boundary with Occidental Mindoro is likewise hilly or rolling plains.

Soil types of Pinamalayan are San Manuel, Luisiana and Maranlig soil series. These are suitable to a wide variety of crops.

Climate falls under climatic type III which has no very pronounced maximum rain period with a short dry season lasting from one to three months. Northeast monsoon prevails from August to March.





CURRENT STATUS

Pinamalayan is a First Class Municipality by virtue of DOF Department Order No. 20-05 as implemented by BLGF Memorandum Circular No. 01-M (43) – 05 issued on January 31, 2006 and vying to become the Second City in Oriental Mindoro.

Pinamalayan stands as a proud testament to the legendary pot of gold which is found at the rainbow's origin. It continues to flourish as an indispensable trading center and investment zone in the province as it is one of the identified provincial growth centers and is extremely well positioned to be such. Its highly strategic location, being at the center of the province, augurs well for the development of facilities to serve the surrounding municipalities and nearby island-provinces. The Poblacion of Pinamalayan has grid-pattern of roads with 20-meter wide right-of-way in major segments that can still absorb further urban growth and remains a model in town planning.

DEMOGRAPHY

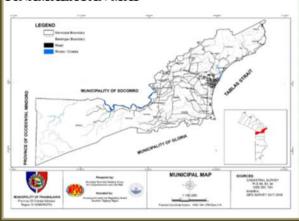
Dammani	Population (2015 PSA)				
Barangay	Total Pop.	Household Pop.	No. of HH		
Anoling	2,005	2,005	442		
Bacungan	1,614	1,614	365		
Bangbang	1,078	1,078	242		
Banilad	1,946	1,946	481		
Buli	1,589	1,589	334		
Cacawan	4,536	4,536	1,058		
Calingag	1,910	1,910	458		
Del Razon	1,666	1,666	392		
Guinhawa	2,049	2,041	496		
Inclanay	1,344	1,344	340		
Lumambayan	2,858	2,858	589		
Malaya	811	811	175		
Maliang∞g	1,512	1,512	334		
Maningcol	1,866	1,866	422		
Marayos	1,721	1,721	368		
Marfrancisco	5,787	5,773	1,395		
Nabusiot	2,645	2,643	591		
Pagalagala	1,153	1,153	285		
Palayan	1,854	1,854	470		

Damana	Population (2015 PSA)					
Barangay	Total Pop.	Household Pop.	No. of HH			
Pambisan Malaki	1,821	1,821	420			
Pambisan Munti	1,044	1,044	230			
Panggulayan	2,564	2,564	625			
Papandayan	6,597	6,580	1,428			
Pili	3,375	3,375	813			
Quinabigan	2,238	2,238	555			
Ranzo	973	973	236			
Rosario	1,778	1,778	366			
Sabang	2,942	2,931	668			
Sta. Isabel	2,666	2,666	636			
Sta. Maria	1,453	1,453	284			
Sta. Rita	3,027	3,027	730			
Sto. Niño	1,165	1,165	250			
Wawa	5,855	5,855	1,073			
Zone I	2,824	2,824				
Zone II	2,443	2,443	622			
Zone III	2,351	2,351	563			
Zone IV	1,112	940	234			
TOTAL	86 172		19 551			

202	0 TREND HIERA	RCHY OF CENTERS	3	
Levels in Urban Hierarchy	Current Centres in Hierarchy (2002)	Change in Status (2002-2020) + centre moves to next level by 2020 ,= centre stays at same level by 2020	Future Centres in Hierarchy (2020)	
Large Town (Primary Urban Calapan Center B)		+ ,= Calapan	Calapan Pinamalay an Roxas	
2. Medium Town (Primary Urban Centre A)	PINAMALAYAN Roxas	+ PINAMALAYAN + Roxas	Victoria	

Source: PLUC-TWG Oriental Mindoro, 2011

PINAMALAYAN MAP



" Paraiso Bahaghari"

EDUCATION, 2020 Enrolment No. of No. of Student-Teacher | Student-Classroom | Type/Level Male Female Total Teachers Classrooms Ratio Ratio Public Kindergarten 2,807 2619 5,426 195 194 28:1 28:1 Elementary 4,518 4,157 8,675 304 288 29:1 30:1 3.117 2,803 5,920 240 131 Junior High School 25:1 45:1 52 **791** 714 Senior High School 699 1,413 28 27:1 50:1 10,293 21,434 Subtotal 11,141 641 27:1 33:1 Private 13 48 69 284

51

90

88

1,326

2,117

II
1. Financ
Me
Bu
2. Certific
3. Emerg
4. Pre-Ma
5. Issuan
So
Pe
300

SOCIAL WELFARE SERVICES

Services	No.	Percentage
Financial Assistance		200 9820
Medical Assistance	879	47.82
Burial Assistance	350	19.04
Certificate of Indigency	301	16.38
Emergency Shelter Assistance	9	0.49
Pre-Marriage Counseling (Couples)	0	0.00
5. Issuance of ID		
Solo Parent	97	5.28
Person with Disability	202	10.99
Total	1,838	100.00

Day Care Center (DCC), 2020				
Total No. of DCCs	61			
Total Number of Preschoolers	1,680			
Male	907			
Female	773			

Senior Citizens Center	(SCC), 2020
Total No. of SCCs	37
Total Number of Senior Citizens	7,620
Male	3,234
Female	4,386

HEALTH AND SANITATION

Subtotal

282

1,103

1,189

17,600

28,741

Kindergarten

HOUSING

Junior High School

Senior High School

TOTAL

Elementary

	Medi	cal Health	Facility	, Year 2	020			
NAME OF TAXABLE PARTY OF TAXABLE PARTY.			No. of Personnel					
Name of Health Facility	Ownership	Capacity	Doctor s	Nurses	Midwives	Sanitary Inspectors	Others	Total
Main Health Center	Public	None	3	6	14	1	20	44
Pinamalayan Doctor's Hospital	Private	30 beds	28	10	10	0	48	96
Vertucio Medical Clinic	Private	None	1	- 1	1	0	2	5
Delos Reyes Medical Clinic	Private	10 beds	3	4	8	0	11	26
St. Paul General Hospital	Private	10 beds	7	6	7	0	5	25
Oriental Mindoro Central District Hospital	Public	25 beds	5	10	5	0	15	35
TOTAL		75	26	40	34	1	51	152

566

2,316

2,461

34,248

55,682

1,213

1,272

16,648

26,941

General Health Situation, Year 2019			
Fertility			
Crude Birth Rates (CBR)	19.5		
Total Fertility Rate (TFR)	12.3		
Morbidity			
Consultative Rate	135		
Mortality			
Crude Death Rates (CDR)	2.23		
Infant Mortality Rate (IMR)	0.03		
Maternal Mortality Rate (MMR)	0		

12:1

38:1

35:1

35:1

34:1

Housing Unit, Househo Type of Building,		by	
Building Type	No. of Households	%	
Single house	17,773	93.76	
Duplex	625	3.30	
Multi-Unit Residential	309	1.63	
Commercial/industrial/ agricultural building/house	141	0.74	
Institutional Living Quarters	74	0.39	
Other Housing Unit	34	0.18	
Total	18,955	100	

Housing Unit by Tenure Status of House	e/Lot, Year 20°	18	
Tenure Status	Number of Households		
Owner owner-like possession of house and lot	10,058	53.06	
Rent house/room including lot	551	2.91	
Own house rent lot	606	3.20	
Own house rent-free lot with consent of owner	5,587	29.48	
Own house rent-free lot without consent of owner	506	2.67	
Rent-free house and lot with consent of owner	1,236	6.52	
Rent-free house and lot without consent of owner	67	0.35	
Living in a public space with rent	13	0.07	
Living in a public space without rent	331	1.75	
Total	18,955	100.00	

10:1

11:1

26:1

28:1

26:1

26:1

61

70

992

1,633

PUBLIC SAFETY AND PROTECTIVE SERVICES

				ities and Equipment, Year 20		10 101
Type of Facility		Area (sq.m)	No. of Personnel	Personnel to Pop'n. Ratio	Facilities/Equipment	Condition
Police (Pinamalay)	an Municipal F	Police Station)		20	Water Committee	re-o-const
Head-	Zone III	510	48	4:4 954	Mobile Car	Good
quarters	Zone III	510	40	1:1,851	SJG-335	Good
Police (Provincial	Public Safety	Company)				
Head-	Paraiso,	10.000	155	1:641	4 units of Toyota Hi-Lux	Good
quarters	Zone I	10,000	155	1:041	Mitsubhishi Canter	Good
Fire Protection (Bi	ireau of Fire F	rotection - Pinan	nalayan)	Ant		
		T		1 Morita Firetruck	Good	
	Del Pilar St.				1 Seagrave Firetruck	Good
Head-	Corner			4 sets PPE's (hemet,	Poor	
		300	14	1 : 6,347	firecoat, trousers, boots)	
quarters Alvarez St Zone IV	Alvarez St.,				1 Spineboard	Poor
	Zone IV				8 Firehose	Poor
					3 Nozzle	Poor
Jail Management (Provincial Jali	l - Pinamalayan)	Ni Ni	NA		i.E
				1:8		
District Jail	Zone IV	17 4 200	No. of Inmates			
District Jali	Zone iv	1,200	4	MFT		
				175 2 177	_	

SPORTS AND RECREATION

Sports and Recreation facilities are available in all barangays. The facilities vary from sports complex, playground and basketball courts, firing range and an inland resort. A total number of sports facilities consist of 94 basketball courts, 6 baseball/softball fields, 1 tennis court, 1 public gymnasium in the municipality.

Another place of interest and relaxation is the Pinamalayan Municipal Park Plaza occupying the area in front of the Municipal Hall. It is open space with a skating rink, butterfly garden, thematic pocket parks, children's playground, basketball court, auditorium, gazebo, landmarks, mini-forest and jogging lanes.



AGRICULTURE

Agrica	Agricultural Crop Areas and Production, Year 2020									
Major Crops	Area Harvested (ha)	Volume of Production (MT)	Value (PhP)							
Rice	4,058.35	41,214.63	545,887,774.35							
Banana	3,024.46		-							
Vegetables	94.047	1,098.32	14,547,248.40							
Fruit Trees	137.932	35.15	465,561.75							

Households Engaged in Agriculture Activities, Year 2018								
Agriculture Activities	Number of	Magnitude	Proportion					
Agriculture/Farming		2,471	13.04					
Livestock Raising	18,955	1,534	8.09					
Fishing		437	2.31					

Existing Agricultural S	Support Faci	lities and Services, Year 2020
Agricultural Support Facility		Capacity
Rice mill	47	30 single pass; 17 single and multi-pass
Multi-purpose drying pave- ment/solar dryer	210	10-40 cavans
Market center	1	1,508.70 sq.m (165 stalls)
Hand Tractor	584	1.0 hectares/day
Private thresher	398	1.5 hectares/day
Blower	398	1.5 hectares/day
Combine Harvester	20	1.5 hectares/day
Four-wheel mini tractor	7	3.0 hectares/day
Total	1,665	

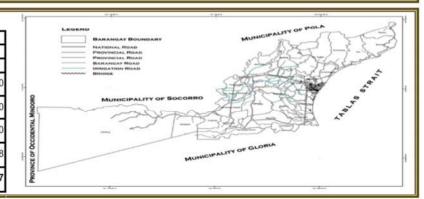
POWER

Electric power is supplied by the Oriental Mindoro Electric Cooperative (ORMECO), a privately run cooperative under the supervision of the National Electrification Administration. ORMECO has a dependable capacity of 57.8 megawatts (MW) from 9 power plants operating in the province. Currently, Pinamalayan is supplied by Mindoro Grid Corporation based in Calapan and Bongabong, both has 6.6 MW capacity. In addition, a land-based 7.5 MW Power Plant of the Global Business Holdings operates in Barangay Papandayan which serves as power source. Based on CBMS 2014, 81% of the total number of households have access to electricity.

Type of Connection	Number of Connections	Ave. Consumption (KWH/mo.)
Commercial	16,770	1,255,862
Industrial	1,213	471,281
Public Building/Institutional	16	138,104
Residential / Domestic	362	226,473
Street Light	37	11,774
Total	18,398	2,103,493

TRANSPORTATION

		Total Longth			Roa	ad Sur	face Type	į.		- (Road	Surfa	ce Cond	ition		
	Classification	Total Length (km)	Conci	rete	Asph	alt	Grav	el	Eartl	1	Excelle	ent	Goo	d	Fai		Unpass	able
ı		(KIII)	L (km)	%	L (km)	%	L (km)	%	L (km)	%	L (km)	%	L (km)	%	L (km)	%	L (km)	%
	National Road	13.0091	12.3642	95.04	0.6449	4.96	0.0000	0.00	0.0000	0.00	13.0091	100.0	0	0.00	0	0.00	0	0.00
	Provincial Road	98.4163	89.6190	91.06	0.0000	0.00	8.7973	8.94	0.0000	0.00	43.3566	44.05	48.3582	49.14	6.7015	6.81	0	0.00
	Municipal Road	8.1794	8.1794	100.00	0.0000	0.00	0.0000	0.00	0.0000	0.00	6.0199	73.60	2.1595	26.40	0	0.00	0	0.00
	Barangay Road	169.3913	82.7240	48.84	0.0000	0.00	72.5257	42.82	14.1416	8.35	54.7704	32.33	108.1095	63.82	4.0076	2.37	2.5038	1.48
	TOTAL	288.9961	192.8866	66.74	0.6449	0.22	81.3230	28.14	14.1416	4.89	117.156	40.54	158.6272	54.89	10.7091	3.71	2.5038	0.87



WATER

Type of Water Facility, Year 2018						
Source	Number of Households	Proportion				
Own use faucet, community water system	6,145	32.42				
Shared faucet, community water system	1,659	8.75				
Own use tubed/piped deep well	1,571	8.29				
Shared tubed/piped deep well	1,942	10.25				
Tubed/piped shallow well	3,689	19.46				
Dug well	355	1.87				
Protected spring	50	0.26				
Unprotected spring	69	0.36				
Lake, river, rain and others	226	1.19				
Peddler	2,520	13.29				
Bottled water	729	3.85				
TOTAL	19,276	100.00				

INFORMATION AND COMMUNICATION

	N		Owne	rship
Туре	Name of Establishment	Barangay	Public	Private
Postal Services	PhilPost	Zone II	0	Х
Postal Services	LBC	Marfrancisco	×	0
	Smart/PLDT	Marfrancisco	X	0
Internet Services Providers	Globe	Marfrancisco	X	0
	Channel Plus	Marfrancisco	X	0
Telephone Service	CATSI	Zone II	X	0
Provider	Smart/PLDT	Marfrancisco	X	0
Decederat and Talastains	Rainbow Cable Vision	Marfrancisco	X	0
Broadcast and Television - Networks	Channel Plus	Marfrancisco	x	0
Networks	Cignal TV	Marfrancisco	x	0
Dadia Station	Radyo Natin Pinamalayan 105.3	Zone III	X	0
Radio Station	Radio 102.1	Sta. Rita	X	0



ORGANIZATION AND MANAGEMENT

	Total Number of Employees by Department, Type, and Tenure Status, REGULAR EMPLOYEES								ORDERS	CONTRACT OF SERVICE		GRAND	
DEPARTMENT	Ge	nder		Ten	ure Status		TOTAL	Ge	nder	Ge	ender	TOTAL	TOTAL
	Male	Female	Elective	Permanent	Temporary	Co-Terminus	IUIAL	Male	Female	Male	Female	1	
Office of the Municipal Mayor	28	16	1	41	0	2	44	78	49	1	0	128	172
Office of the Municipal Vice-Mayor	15	3	11	6	0	1	18	20	11	0	0	31	49
Office of the Municipal Administrator	0	3	0	2	0	1	3	2	3	0	0	5	8
Office of the Municipal Planning and Development Coordinator	9	1	0	10	0	0	10	3	2	1	2	8	18
Office of the Municipal Civil Registrar	0	6	0	6	0	0	6	6	0	0	0	6	12
Office of the Municipal Budget Officer	0	6	0	6	0	0	6	3	4	1	0	8	14
Office of the Municipal Accountant	3	9	0	12	0	0	12	1	10	1	1	13	25
Office of the Municipal Treasurer	8	12	0	20	0	0	20	5	3	2	0	10	30
Office of the Municipal Assessor	7	2	0	9	0	0	9	6	6	0	0	12	21
Office of the Municipal Health Officer	8	14	0	22	0	0	22	8	13	0	2	23	45
Office of the Municipal Social Welfare and Development Officer	1	8	0	9	0	0	9	3	2	0	0	5	14
Office of the Municipal Agriculturist	4	6	0	10	0	0	10	11	4	0	0	15	25
Office of the Market Supervisor	3	5	0	8	0	0	8	16	9	0	0	25	33
Office of the Municipal Engineer	9	2	0	10	1	0	11	5	6	3	0	14	25
TOTAL	95	93	12	171	1	4	188	167	122	9	5	303	491

FISCAL MANAGEMENT

REVENUE SOURCES	ACCOUNT CODE	ESTIMATE	ACTUAL COLLECTION	OVER/UNDER COLLECTION	%
Community Tax	4-01-01-50	3,300,000.00	2,548,494.29	(751,505.71)	77.23
Real Property Tax	4-01-02-040	6,820,000.00	5,731,333.60	(1,088,666.40)	84.04
Business Tax	4-01-03-030	20,350,000.00	20,837,443.82	487,443.82	102.40
Tax on Sand, Gravel and Other Quarry Products	4-01-03-040	-	169,371.75	169,371.75	
Amusement Tax	4-01-03-060		12,000.00	12,000.00	
Tax Revenue - Fines & Penalties - Property Taxes	4-01-05-020		201,260.28	201,260.28	
Tax Revenue - Fines & Penalties - Goods & Services	4-01-05-030		392,605.50	392,605.50	
Share from Internal Revenue Allotment (IRA)	4-01-06-010	247,913,679.00	247,913,680.00	1.00	100.00
Permit Fees	4-02-01-010	6,475,000.00	6,516,751.24	41,751.24	100.64
Registration Fees	4-02-01-020	940,000.00	560,131.00	(379,869.00)	59.59
Registration Plates, Tags and Sticker Fees	4-02-01-030		129,465.00	129,465.00	
Clearance and Certification Fees	4-02-01-040	1,267,100.00	1,136,976.27	(130, 123.73)	89.73
Occupation Fees	4-02-01-040	600,000.00	493,368.15	(106,631.85)	82.23
Fees for Sealing and Licensing of Weights and Measures	4-02-01-060	73,700.00	93,955.00	20,255.00	127.48
Other Service Income	4-02-01-990	328,288.00	221,190.00	(107,098.00)	67.38
Receipts from Market Operations	4-02-02-140	8,600,000.00	6,590,956.36	(2,009,043.64)	76.64
Receipts from Slaughterhouse Operations	4-02-02-150	4,000,000.00	4,084,539.03	84,539.03	102.11
Garbage Fees	4-02-02-190	990,000.00	1,004,271.91	14,271.91	101.44
Interest Income	4-02-02-220	300,000.00	321,696.74	21,696.74	107.23
Miscellaneous Income	4-06-01-010	4,000,000.00	532,689.96	(3,467,310.04)	13.32
Grants – BGCM	4-06-01-010		20,572,372.27	0	
TOTAL	•	305,957,767.00	320,064,552.17	(6,465,587.10)	104.61

Income for the Last Five Years								
Income	2016	2017	2018	2019	2020			
Real Property Taxes	3,777,841.91	4,275,224.96	5,266,285.57	4,986,855.32	5,731,333.60			
Business/Local Taxes	22,643,968.24	20,258,657.06	22,309,047.65	23,489,881.71	24,161,175.64			
Revenue from Economic Enterprises	14,749,707.37	12,572,653.49	11,686,222.24	11,948,527.36	10,675,495.39			
Fees / Charges	7,831,234.47	8,419,810.97	9,301,342.34	10,292,848.76	9,934,918.57			
Allotments	167,199,186.00	186,360,298.00	200,030,636.00	220,304,813.00	247,913,680.00			
Other Income	779,395.50	991,086.12	1,152,926.97	1,851,653.65	1,075,576.7			
Subsidy from Other Funds			9,248,496.14		20,572,372.27			
Total Income	216,983,349.49	232,877,721.76	258,994,955.91	272,874,579.80	320,064,552.17			

Expenditure for the Last Five Years							
Expenditure	2016	2017	2018	2019	2020		
General Public Services Sector	81,659,836.40	97,809,051.49	113,641,298.61	141,421,628.62	129,590,598.29		
Social Development Sector	16,708,034.58	18,315,276.58	32,865,211.15	25,390,996.82	30,322,277.03		
Economic Development Sector	35,769,625.06	39,799,454.30	46,452,085.38	62,190,933.11	74,998,127.37		
Other Services Sector	13,119,175.24	10,231,817.79	9,600,662.73	11,881,935.83	20,920,436.49		
Total Expenditure	141,422,676.30	165,505,003.44	201,440,913.92	239,976,419.01	255,831,439.18		

DEVELOPMENT LEGISLATION

Classification	Ordinances	Resolutions
Appropriations	34	189
Ordinances and Legal Matters	4	94
Food, Agriculture and Fisheries		4
Social Welfare and Community Development	39	8
Health and Sanitation	1	6
Games and Amusements	1	
Education and Culture	1	1
Youth and Sports Development		1
Order and Public Safety	3	4
Public Works and Infrastructure	-0	6
Transportation and Communication	1	3
Landed Estate and Urban Development	2	2
Environmental Protection and Natural Resources	79	2
Barangay Affairs	3	3
Good Government/Public Ethics and Accountability		1
People's Organization and Non- Government Organization (NGO) Affairs		3
TOTAL	47	327

TOURISM/CULTURAL ACTIVITIES/LOCAL ACTIVITIES

BAHAGHARI FESTIVAL

Tracing its roots from the mythical founding of Pinamalayan, the Bahaghari Festival is a reflection of the first Pinamaleños' joy and thanksgiving for the divine guidance of a rainbow that guided them through a raging sea towards a land of promise and bounty. The Bahaghari Festival is held during the warm summer months of March and April (*Town Fiesta, 25th of April*), right after the harvest season. Aside from the festival's historical significance, locals also celebrate their bountiful agricultural yield and see the celebration as the perfect opportunity to show their appreciation for all the blessings of the previous year. This "Celebration of Colors" represents the vivid flavours of Pinamalayan that are as varied and mesmerizing as that of a rainbow.

l		List of A	ctivities	122
ı	Bahaghari Grand Parade of Colors	6. Agro-Tourism Trade Fair	11. Women's Night	16. Search for Ms. Bahaghari Tourism
ı	Centurion Festival	7. Cultural Night	12. Mangyan Day	17. Grand Coronation Night
ı	3. Bankarera	8. Barangay Night	13. Cycling Competition	18. Bahaghari Song Festival
ı	Boxing at the Park	9. Senior Citizens' Night	14. Marathon	19. La Tondeña Show
	5. Saranggola ng Hari Kite-flying Contes	t 10. Inter-Commercial Basketball Tournament	15. Takbo Para sa Kalikasan	20. Sandiwangan: The Mardi Gras

BAHAGHARI LANTERN FESTIVAL (December)

Twinkle, twinkle biggest stars! Cool December nights are set ablaze as Pinamalayan lights up in yards upon yards of Tivoli lights and the biggest, brightest and most creative lantems this side of the archipelago. The best way to immortalize the grandeur is through the lens of the video camera.

BEST PRACTICES/INNOVATIONS

Community eCenter (CeC) - is a project started in collaboration with the National Computer Center. CeC is a self sustaining shared facility providing affordable access to ICT-enabled services and relevant content. It serves as a conduit for efficient delivery of government and other services and a potent tool for empowerment and participation of unserved and underserved communities/sectors in development. In essence, the ultimate goal is to bridge the digital divide and provide universal access to information and communication services.

<u>Website</u> (www.pinamalayan.gov.ph) — is a dynamic electronic operation whose scope consists of content updated add or change images & banners, upgrade site software, modules, extension and plug-ins, administer email service/webmail and monthly or weekly backups to ensure data security and continuity. This applications involves local one (1) Municipal website and 37 individual Barangay websites.

Business and Investment Promotion Division (BIPD) - was created by the Municipal Government to address the demands of existing business and social conditions, identified and acknowledged issues and concerns affecting the local economy, as well as to fulfil the expected development requirements of cityhood. It is a frontline service office that performs a non-traditional function. It partners, deals directly with, and sees to the needs of the private sector to ensure a dynamic local business environment. It is also at the forefront in the formulation and implementation of tourism action plans, as well as other related programs/projects/activities that promote the investment potentials of the municipality.

Business-One-Stop-Shop (BOSS) - is a designated place in the municipal building where local and national offices with direct participation in business permits and licenses gather for issuance of their respective document regarding business operations of businessman. Its operation start from the 2nd to 28th day of January annually.

Barangay Development Program - is an infrastructure-focused development program patterned on a cost-sharing scheme between proponent and beneficiaries. The basic idea is to provide equal distribution of development projects among the 37 barangays comprising the municipality of Pinamalayan while encouraging the direct participation of the beneficiaries, minimal in amount yet definitely with significant involvement and high sense of ownership of the project.

AWARDS/RECOGNITIONS

Rank 1 Most Improve LGU Nationwide Rankings 1st to 2nd Class Municipality - DTI-NCC, Year 2020

> Bronze Awardee Maturity Level II PRIME-HRM - CSCROIV, Year 2019

3rd Place, Para El Mar Marine Protected Area Awards and Recognition Outstanding Network - Para El Mar, Year 2019

1st Place,

MIMAROPA's Gawad Kalasag Award - RDRMMC, Year 2019

National Champion, digitalcitiesPHAwards First
Place, Best in eGovernance
Costumer EmpowermentPinamalayan Community eCenter
- DICT, Year 2018

Regional Champion, MIMAROPA's Most Child Friendly Municipality - DILG, Year 2018

> Seal of Good Local Governance - DILG, Year 2017

> > MIMAROPA

Most Competitive Municipality
- DTI-NCC, Year 2016, 2015 & 2014

CHECKLIST OF FUNCTIONS AND SERVICES

Functions/Services	No.	Functions/Services	No.	Functions/Services	No.	Functions/Services	No.
Financial Institutions	3	Commercial/Social		Commercial/Social		Telephone Services	1
Banks	14	Supermarkets/Groceries	8	Meat Dealer/Retailer	87	Postal Services	1
Lending Investors	20	Fastfood	2	Dried/Fresh Fish Dealer		Manufacturing/Process	ing
Pawnshops	Pawnshops 11 Sari		764	Fruit/Vegetable Dealer	39	Hollowblocks	9
Money Changer/Transfer 6 Dry Goods		Dry Goods	55 Rice/Palay/Copra			Industries	17
Insurance Agencies	13	Gift Shop/Variety Stores	40	Machine/Welding Shops/		Sweets/Fruits Processing	7
Educational Institution	าร	General Merchandise	103	Junk Shops	53	Power Plant	2
Public Elem. Schools	33	Motorcycle Dealers	21	Fitness Center	2	Ricemills	31
Private Elem. Schools	7	Motor/Auto Parts	40	Travel Agencies	4	Ice Plant	0
Public High Schools	13	Furnitures/Appliances	30	Mix-used Subdivisions	15	Recreation/Entertainm	ent
Private High Schools	8	Glasswares/Plasticwares	19	Memorial Parks	4	Municipal Theme Park	1
Private Colleges	5	Bakery	27	Lessors	137	Sports Center/Gym	5
Accommodations		Footwear	11	Transportation/		Cockpit Arena	1
Hotels	12	ISP/Café/ICT Services	43	Telecommunication		Bar House	2
Resorts	8	Cellphones/Accessories	24	Seaport	2	Billiard Halls	3
Restaurants/Carinderia	77	Beauty/Barber Shop	30	Airport	1	Government Facilitie	s
Health Facilities		Dressmaking/Tailoring	15	Van Terminal	4	Government Hospital	2
Hospitals and Clinics	18	Agri Business/Supply	14	AUV for Hire	0	Community eCenter	1
Dental Clinics	8	Gas Filling Stations	21	Radio Station	2	Crisis Management	4
Optical Clinics	2	Warehouses	1	Cable TV	2	Center	,
Drugstores	19	Funeral Services	7	Cable 1 V	12	Public Cemetery	1

MUNICIPAL ELECTIVE OFFICIALS

POSITION	NAME	PARTY AFFILIATION
Municipal Mayor	Hon. Aristeo A. Baldos, Jr.	Liberal Party (LP)
Municipal Vice -Mayor	Hon. Rodolfo M. Magsino	Partido Federal ng Pilipinas
Sangguniang	Hon. Arnoldo M. Madrid	Liberal Party (LP)
Bayan Mem- bers	Hon. Dunhill Marcelo M. Delmo V	Partido Demokratiko Pilipino - Lakas ng Bayan (PDP-LABAN)
	Hon. Rio S. Mercene	Liberal Party (LP)
	Hon. Joseph T. Rodil	Partido Federal ng Pilipinas
	Hon. Severino J. Narito	Partido Federal ng Pilipinas
	Hon. Napoleon M. Mangaring	Liberal Party (LP)
	Hon. Anjune A. Zamora	Partido Federal ng Pilipinas
	Hon. Leonardo L. Pedraza	Liberal Party (LP)
ABC President	Hon. Antonio Victor R. Olympia	
SK Federation President	Hon. Joven S. Velasco	

CONTACT DETAILS





Municipality of Pinamalayan

Profile:

Narrative Report:

The Municipal Health Office (MHO) is serving the municipality since 1961. At present, its main program is to control, prevent and rehabilitate malnourished population in all ages. Micronutrient deficiencies can cause inter-generational consequences. The level of health care and nutrition that women receive before and during pregnancy, at childbirth and immediately post-partum has significant bearing on the survival, growth and development of their fetus and newborn. Undernourished babies tend to grow into undernourished adolescents. When undernourished adolescents become pregnant, they in turn, may give birth to low-birth weight infants with greater risk of multiple micronutrient deficiencies. Micronutrient deficiencies have considerable impact on economic productivity, growth and national development.

Children who do not reach their optimum height or consistently experience bouts of weight loss during childhood are affected in the long term in numerous ways. They do not reach their optimum size as adults (and so may have less physical capacity for work), their brains are affected (resulting in lower IQs) and they are at greater risk of infection (which kills many children during their early years). Child malnutrition impacts on education attainment. The degree of cognitive impairments is directly related to the severity of stunting and Iron Deficiency Anemia. Studies show that stunted children in the first two years of life have lower cognitive test scores, delayed enrolment, higher absenteeism and more class repetition compared with non-stunted children. Thus, it is of paramount importance to provide the nutritional needs of infants, children, pregnant and lactating mothers and everyone in general.

Vital facts and figures:

CHILDREN (0-59 MONTHS)	2017	2018	2019	2020
Actual number of children weighed	7,731	8,597	7,610	6,806
Total number of children with normal weight	6,729	7,430	6,676	6,120
Total number of underweight children	680	857	582	399
Total number of severely underweight children	238	203	184	115
Total number of overweight children	84	107	150	172

Assessment

Several factors that predisposes children to under nutrition consists of unavailability and inaccessibility to food, improper and inadequate food intake, unhealthy environment, inadequate care for women and children, no access to prenatal and postnatal care, diseases, exposure to chronic illness, lack of knowledge of nutrition and religious and cultural practices.

ISSUES/CONCERN/OBSERVATION/TECHNICAL FINDINGS	IMPLICATIONS/EFFECTS	INTERVENTIONS/POSSIBLE SOLUTION
Low honorarium being given to BNS	Lack of interest and commitment	Increase BNS honorarium
BNS lacks office supplies and other logistic materials	Recording and reporting of results not done on time	Provide BNS with office supplies and other logistics
Knowledge and skills of BNS have not been updated	BNS lagging behind from BNS of other municipalities	Provide BNS with skills training and services provider courses
Lack of weighing scale and height measuring devices	Inaccurate results of height and weight measurements	Purchase weight and height measuring devices
Few municipal resolutions/ordinances on nutrition	Promotion of nutrition programs at low levels	Create municipal resolutions/ordinances on nutrition
Parents lack knowledge on nutrition and nutritional programs	Increasing number of malnourished children	Create more programs on nutrition

			TARGET								ESTIMATED	SOURCE OF	EXPECTED
PROGRAM / PROJECT / ACTIVITY	OBJECTIVES	2022		2023		2024		LOCATION		SCHEDULE	FUND REQUEST	FUND	RESULT
		GROUP	NO.	GROUP	NO.	GROUP	NO.		CHARGE		(YEARLY)	10110	REGOLI
I. Garantisadong Pambata													
a. Expanded Program on Immunization	To increase coverage of Garantisadong Pambata		2,038	0- 12 months old		0-12 months old		RHU/BHS	MHO/BNS/ BHW	Monthly	5,000,000.00		Garantisadong Pambata
b. Vitamin A supplementation	program	6 months to 5 years old	- ,	6 months to 5 years old		6 months to 5 years old		RHU/BHS	MHO/BNS/ BHW	Bi- annually	2,000,000.00	WIGOI	program done with 100%
c. Deworming		1 - 12 years old	39,511	1 - 12 years old		1 - 12 years old		RHU/BHS	MHO/BNS/ BHW	Bi- annually	2,000,000.00	MGOP	coverage

			TARGET						SECTOR /		ESTIMATED	acuper or	F EXPECTED
PROGRAM / PROJECT / ACTIVITY	OBJECTIVES	2022		2023		2024		LOCATION	PERSON IN	SCHEDULE	FUND REQUEST	SOURCE OF FUND	RESULT
		GROUP	NO.	GROUP	NO.	GROUP	NO.		CHARGE		(YEARLY)		RESULT
II. Micronutrient supplementation													
a. Iron supplementation	To provide all pregnant women with iron supplementation	Pregnant mothers	2,038	Pregnant mothers		Pregnant mothers		RHU/BHS	MHO/BNS/ BHW	Jan-Dec	100,000.00	MGOP	All pregnant women given iron supplementation
b. Micronutrient powder supplementation	To provide all 6-23 months old children with micronutrient powder	6- 23 months old	1,019	6-23 months old		6- 23 months old		RHU/BHS	MHO/BNS/ BHW	Jan- Dec	100,000.00	MGOP	All 6-23 months old children given micronutrient
c. Weekly iron folic acid provision	To provide all adolescent female learners with weekly iron folic supplements	Adolescent female learners		Adolescent female learners		Adolescent female learners		RHU/BHS/ Schools	MHO/BNS/ BHW/ DepEd	Jan- Dec	100,000.00	MGOP	To provide all adolescent female learners with weekly iron folic supplements
III. Dietary supplementation program													
Supplementary feeding of malnourished pregnant mothers	To improve nutritional status of malnourished pregnant women	UW Pregnant Mothers	All UW pregnant mothers	UW Pregnant Mothers	All UW pregnant mothers	UW Pregnant Mothers	All UW pregnant mothers	BHS	MHO/BNS/ BHW	120 DAYS	3,000,000.00	MGOP / Other Sources	All UW pregnant mothers given supplementary feeding
b. Supplementary feeding of preschool children	status of preschool children	PSC	All PSC	PSC	All PSC	PSC	All PSC	CDC	MSWDO / MHO / BNS	120 DAYS	4,800,000.00	Sources	All PSC given supplementary feeding
c. Supplementary feeding of malnourished school children	To improve nutritional status of malnourished school children	Malnourished SC	All malnourished SC	Malnourished SC	All malnourished SC	Malnourished SC	All malnourished SC	Elementary schools	DepEd/MHO	120 DAYS	4,000,000.00		All malnourished SC given supplementary feeding
IV. Mandatory food fortification													
a. lodized salt testing	To conduct salt testing and promote use of iodized salt	Retail outlets	480	Retail outlets		Retail outlets		Brgy	MHO/BNS/BHW	Jan-Dec	20,000.00	MGOP	Fortification of salt promoted
b. Vitamin A fortified flour monitoring	To monitor bakery using flour	·	18	Bakery		Bakery		Brgy	MHO/BNS/BHW	Jan-Dec	20,000.00	MGOP	Fortification of flour promoted
c. Vitamin A fortified cooking oil monitoring	To monitoring establishments selling oil fortified with Vitamin	Establishments	15	Establishments		Establishments		Brgy	MHO/BNS/BHW	Jan-Dec	20,000.00	MGOP	Fortification of cooking oil promoted

					_							Iviuriicipalit	y oi Pinamalayai
		TARGET							SECTOR /		ESTIMATED	SOURCE OF	EXPECTED
PROGRAM / PROJECT / ACTIVITY	OBJECTIVES	2022		2023		2024	•	LOCATION	PERSON IN	SCHEDULE		FUND	RESULT
		GROUP	NO.	GROUP	NO.	GROUP	NO.		CHARGE		(YEARLY)	1 01115	ILLOUZ!
V. Infant and young child feeding													
a. Adoption of Milk Code	To implement Milk Code								SB/MHO/MNC	Jan			Milk Code
·	at the local level												adopted
b. Establishment of lactation stations in	To establish lactation	Non- health	All non-	Non- health	All non-	Non- health	All non-	Non- health	MHO/MNC/	Annually	100,000.00	MGOP	Lactation station
non- health institutions	stations in non- health	institutions	health	institutions	health	institutions	health	institutions	SB/BNS				established in
	institutions		institutions		institutions		institutions						non- health
													institutions
c. Infant Young Child Feeding (IYCF)	To conduct IYCF	Mothers	120	Mothers	150	Mothers	180	RHU	MHO/BNS	Monthly	60,000.00	MGOP	Mothers trained
training	training												on IYCF
d. IYCF counseling	To increase awareness	Lactating mothers	All lactating	Lactating mothers	All lactating	Lactating mothers	All lactating	RHU/BHS	MHO/BNS/BHW	Daily			Nursing mothers
	on IYCF		mothers		mothers		mothers						counseled on
										<u> </u>			IYCF
e. Procurement of breastfeeding	To provide lactating	Lactating mothers	All lactating	Lactating mothers	All lactating	Lactating mothers	All lactating	RHU/BHS	MHO/BNS/BHW	Jan- Dec	100,000.00	MGOP	Lactating
supplies	mothers with		mothers		mothers		mothers						mothers provided
	breastfeeding supplies												with
f. Creation of breastfeeding support	To create breastfeeding	Lostating mathers	All lootating	Lactating mothers	All lootating	Lactating mothers	All lactating	RHU/BHS	MHO/BNS/BHW	Jan- Mar	100,000.00	MGOP	breastfeeding Breastfeeding
1	-	Lactating mothers	_	Lactating mothers	_	Lactating mothers	J	KUU/BUS	MIUO/BIA9/BUAA	Jan- Mai	100,000.00	MIGOP	_
groups	support group in every barangay		mothers		mothers		mothers						support groups created
g. Strengthening of existing		Lactating mothers	All lactating	Lactating mothers	All lactating	Lactating mothers	All lactating	RHU/BHS	MHO/BNS/BHW	Jan- Dec	100,000.00	MGOP	Existing
breastfeeding support group	breastfeeding support	Lactating mothers	mothers	Lactating motifols	mothers	Lactating motifors	mothers	TUTO/BITO	WII TO/BITO/BITW	J dan bee	100,000.00	WIGGI	breastfeeding
breastieeding support group	group		mouners		HIOUHEIS		modieis						support group
	group												strengthened
h. Compliance monitoring to Milk Code	To monitor compliance	Brgy		Brgy		Brgy		RHU/BHS	MHO/BNS/BHW	Jan- Dec			Compliance to
and other IYCF issuance	to Milk Code and other	97		- 97		- 97							Milk Code and
una 01.0. 1. 0. 1000000	IYCF issuance												other IYCF
													issuances
													monitored
VI. Nutrition promotion program for													-
behaviour change													
a. Nutrition Month celebration	To conduct nutrition	UW/SUW school	150	UW/SUW	150	Brgy officials/BNS	150	RHU	MHO/MNC/BNS	Annually	200,000.00	MGOP	Nutrition month
	month celebration	children		preschool children									celebration
													conducted
b. Buntis Congress	To conduct Buntis	Pregnant women	150	Pregnant women	150	Pregnant women	150	RHU	MHO/MNC/BNS	Annually	200,000.00	MGOP	Buntis Congress
	Congress												conducted
c. Pabasa sa Nutrisyon		Caregivers of		Caregivers of		Caregivers of		RHU / BHS	MHO/BNS/BHW	Annually	150,000.00	MGOP	Pabasa sa
	Nutrisyon	malnourished	Of malnouriahad	malnourished	Of malnouriahed	malnourished	Of malacurished						Nutrisyon
		children	malnourished children	children	malnourished children	children	malnourished children						conducted
d. Family planning counseling	To conduct family	Women of		Women of	Gimulett	Women of	Gillarett	RHU / BHS	MHO/BNS/BHW	As need			Family
a a.iiiy plaining ocanoomig	planning counseling	reproductive age		reproductive age		reproductive age		1.110 / 5110	10/5/10/5/10	arises			counselling done
		and their partner		and their partner		and their partner				411000			
	1	and their partitle		Tana triori partifel	1	and their partite			I .	1		1	1

				TARGE	Т				SECTOR /		ESTIMATED	SOURCE OF	EXPECTED
PROGRAM / PROJECT / ACTIVITY	OBJECTIVES	2022		2023		2024		LOCATION	PERSON IN	SCHEDULE		FUND	RESULT
		GROUP	NO.	GROUP	NO.	GROUP	NO.		CHARGE		(YEARLY)	TOND	KESOLI
e. Creation and distribution of IEC materials	To create and distribute nutrition information materials	o,		Brgy		Brgy		Brgy		Quarterly	100,000.00	MGOP	IEC materials created and distributed
f. Promotion of nutrition programs	To promote nutrition programs on radio, television and social media	Brgy		Brgy		Brgy		Brgy	MHO/BNS/BHW	Weekly			Public awareness on nutrition programs increased
VII. Integrated management of Acute malnutrition program													
a. Active case finding of children with Moderate Acute Malnutrition (MAM)	To assess children with MAM	Children with MAM	491	Children with MAM		Children with MAM		RHUBHS	MHO/DOH	Quarterly			Children with MAM/SAM assessed and managed
a.1. Active case finding of children with Severely Acute Malnutrition (SAM)	To assess children with SAM	Children with SAM	120	Children with SAM		Children with SAM		RHUBHS	MHO/DOH	Quarterly			Children with MAM/SAM assessed and managed
b. Procurement of medicines and supplies	l '	Children with MAM/SAM	611	Children with MAM/SAM		Children with MAM/SAM		RHU	MHO/DOH	Jan-July	200,000.00	MGOP	Medicines and supplies procured
c. Provision of food supplementation to malnourished children	To provide malnourished children with food supplementation	All malnourished children	100	All malnourished children	100	All malnourished children	100	DOH/RHU/BH S	MHO/BNS	Jan-July	200,000.00	MGOP	Food supplementation given to malnourished children
d. Training on management of acute malnutrition	To provide healthcare service providers with training on management of acute malnutrition	Healthcare service providers	All healthcare service providers	Healthcare service providers	All healthcare service providers	Healthcare service providers	All healthcare service providers	RHU	MHO/DOH/ MDRRMO	Annually	200,000.00	MGOP	Healthcare service providers trained on management of acute
e. Establishment of functional two-way referral system in barangays with severe acute malnutrition cases	two- way referral system in barangays with severe acute malnutrition cases	Brgy		Brgy		Brgy		RHU/BHS	MHO/BNS/NHW	Annually			Functional two- way referral system established
f. Referral of children with SAM to hospitals	For further evaluation and management of children with SAM	Children with SAM	All children with SAM	Children with SAM	All children with SAM	Children with SAM	All children with SAM	Tertiary hospitals	MHO/DOH	As need arises			All children with SAM referred to tertiary hospitals

		TARGET							SECTOR /		ESTIMATED	SOURCE OF	
PROGRAM / PROJECT / ACTIVITY	OBJECTIVES	2022		2023		2024		LOCATION	PERSON IN	SCHEDULE		FUND	RESULT
		GROUP	NO.	GROUP	NO.	GROUP	NO.		CHARGE		(YEARLY)		REGOLI
g. Provision of toilet bowls and construction materials on households without toilet facilities	To provide toilet facilities to target households	НН	3,655	НН	1,000	НН	1,000				3,000,000.00	MGOP	Target households provided with toilet facilities
h. Water and Sanitation Hygiene (WASH) symposium	To conduct symposium on WASH	Brgy	29	Brgy	35	Brgy	40	RHU	MHO/DOH	Annually	100,000.00	MGOP	Public awareness on WASH increased
X. Capacity building													
a. Nutrition in emergencies training	To conduct training on nutrition in emergencies	MNC members, RHU staff and BNS	100	MNC members, RHU staff and BNS	100	MNC members, RHU staff and BNS	100	RHU	MNC/MHo/BNS	Annually	300,000.00	MGOP	MNC members, RHU staff and BNS trained on nutrition in emergencies
b. BNS skills training	To provide skills training to BNS	BNS	37	BNS	37	BNS	37	RHU	MHO/BNS	Annually	300,000.00	MGOP	All BNS capacitated
XI. Management support of nutrition													
a. Provision of travelling expenses to BNS	To provide BNS with travelling expense	BNS	37	BNS	37	BNS	37	RHU	MBO/MHO/ BNS	Quarterly	888,000.00	MGOP	BNS provided with travelling expenses
b. Procurement of office supplies for BNS	To provide BNS with supplies	BNS		BNS		BNS		RHU	MHO/BNS	Quarterly	150,000.00	MGOP	BNS provided with logistics and supplies
c. MNC meeting	To conduct MNC meeting	MNC members		MNC members		MNC members		RHU	MHO/ MNC	Quarterly	60,000.00	MGOP	MNC meeting conducted guarterly
d. BNS meeting	To conduct BNS meeting	BNS	37	BNS	37	BNS	37	RHU	MHO/BNS	Monthly	60,000.00	MGOP	BNS meeting conducted monthly
e. Procurement of height and weight scales	To ensure accurate OPT results	BNS	37	BNS	10	BNS	10	RHU	MHO/BNS	Annually	300,000.00	MGOP	Weighing ang height scales procured
f. Monitoring and evaluation of nutrition programs	To assess nutrition programs	MNC/ BNS		MNC/ BNS		MNC/ BNS		RHU/ BHS	MHO/ MNC	Quarterly	60,000.00	MGOP	Nutrition programs monitored and evaluated
XII. Income generating programs													
a. Training on food processing	To provide training to members of families with pregnant women, lactating mothers and malnourished children	Brgy		Brgy		Brgy		Brgy	TESDA/MSWDO/ MHO/ MAgO	Annually	300,000.00	MGOP	Livelihood training done

Municipality of Pinamalayan

			TARGET								ESTIMATED	SOURCE OF	EXPECTED
PROGRAM / PROJECT / ACTIVITY	OBJECTIVES	2022		2023		2024		LOCATION		SCHEDULE	FUND REQUEST	FUND	RESULT
		GROUP	NO.	GROUP	NO.	GROUP	NO.		CHARGE		(YEARLY)	1 0.1.5	REGOET
livelihood	To provide capital assistance to members of families with pregnant women, lactating mothers and malnourished children	Brgy		Brgy		Brgy		Brgy	MSWD/MHO/ MBO	Annually	1,000,000.00		Capital assistance given to target beneficiaries
c. Construction of potable water system	To construct potable water system with workers coming families with pregnant women, lactating mothers and malnourished children	Brgy		Brgy		Brgy		Brgy	MEO/MHO/ MSWD	Annually	3,000,000.00		Target families given additional source of income

Prepared by:

NINA KRISTINE L. PUNZALAN, RN, MD.

Municipal Health Officer /MNAO

Reviewed by:

Municipal Planning & Development Coordinator

ZMDA D. MICIANO

Mulicipal Budget Officer

Attested:

HON. ARISTEO A. BALDOS, JR.

Municipal Mayor